Reserve Study Level III

Prepared for Meridian Firs No. 2

2017 Fiscal Year



Prepared by CEDCORE, LLC Version 1 Ξ†66gKζ>>

Contents

- 1. Executive Summary
 - 1.1 Table 1 Component List
- 2. Financial Analysis
 - 2.1 Figure 1 Reserve Fund Ending Balance vs Fully Funded Balance
 - 2.2 Figure 2 Reserve Fund Ending Balance vs Reserve Expenses
 - 2.3 Figure 3 Percent Funded Comparison
 - 2.4 Figure 4 Reserve Contribution Comparison
 - 2.5 Funding Plan 30 Year Reserve Fund Projections
 - 2.5.1 Current Funding Plan
 - 2.5.2 Baseline Funding Plan
 - 2.5.3 Full Funding Plan
 - 2.6 Funding Plan Cash Flow Projections
- 3. Component Analysis
 - 3.1 Table 2 Component Funding Basis
 - 3.2 Table 3 Component Metrics
 - 3.3 Component Details
- 4. How to Read Your Reserve Study
 - 4.1 About Reserve Studies
 - 4.2 Reserve Study Levels
 - 4.3 Percent Funded



- 4.4 Reserve Funding Plans & Goals
- 4.5 Reserve Contributions
- 4.6 Reserve Components
- 4.7 Implementing Your Reserve Study
- 5. Supplemental Report Information
 - 5.1 Definitions
 - 5.2 Table 4 RCW Required Information & Location
 - 5.3 Reserve Study Disclosure

Executive Summary

	Report	Details		
Association Name:	Meridian Firs No. 2			
Location: >Ğ ĞůŽĨ^Ğd ŝÐĞ Report Period:	Kent, WA Level III FY 2017	Number of Units: Site Visit Date: Projection Period:	76 N/A 2017 - 2046	
Reserve Account Snap Sho	ot January 1, 2017			
Projected Reserve Balance	e:		\$	279,638.00
Fully Funded Reserve Bala	ance:		Ş	6482,959.47
Percent Funded:				58 %
Reserve Surplus or (-) Def	icit Per Unit:			(\$2,675.28)
Current Monthly Reserve	Fund Contribution:			\$3,963
Interest Rate				1.00 %
Inflation Rate				3.00 %
2016 Reserve Contributio	n Requirements (based o	n the above position)		
Full Funding	Monthly Reserve Contribu	ution:		\$5,000.00
	Monthly Reserve Contribu	ution Per Unit (Average):		\$65.79
	Special Assessment Requi	red for this Plan:		\$0.00
Baseline Funding	Monthly Reserve Contribu	ution:		\$4,500.00
	Monthly Reserve Contribu	ution Per Unit (Average):		\$59.21
	Special Assessment Requi	red for this Plan:		\$0.00



Based upon the budget and maintenance practices of the association we have used a funding threshold of \$1,000.00. Expenses below \$1,000.00 are not funded within this report and best treated as a maintenance expense. We have included comments within the Component Analysis Section of this report.

The Association will need to increase the contribution by \$13.64 average per unit per month to get onto the path to becoming Fully Funded.

Table 1 - Component List

F				
Component	Quantity	Current Cost	UL	RUL
Asphalt Patching	4,120 Square Feet	\$16,480	5	4
Asphalt: Resurface	103,000 Square Feet	\$257,500	25	11
Asphalt: Seal	103,000 Square Feet	\$18,540	5	4
Cabana Interior: Refurbish	1 Allowance	\$5,000	5	3
Emergency Generator	1 Each	\$5,000	20	14
Entry Sign: Refurbish	2 Each	\$5,000	15	4
Gutters & Downspouts: Replacement (Phase 2)	1 Allowance	\$15,000		0
Gutters & Downspouts: Replacement (Phase 3)	1 Allowance	\$15,000		1
Lights: Pole, Replace	26 Each	\$10,400	25	11
Mailbox Cluster: Replace	5 Clusters	\$9,875	20	12
Recreation Equipment	2 Items	\$15,000	20	14
Roof: Replace (Phase 1)	21,000 Square Feet	\$102,900	25	7
Roof: Replace (Phase 2)	63,000 Square Feet	\$308,700	25	10
Roof: Replace (Phase 3)	6,600 Square Feet	\$32,340	25	22
Siding: Partial Repair/Replace	400 Square Feet	\$4,000	1	0
Siding: Repaint	10,313 Square Feet	\$20,626	1	0
	Total Current Costs	\$841,361		

Total Funded Components 16

Components without a UL are one-time expenses, not expecting to reoccur at this time. It is important to note that actual costs may vary significantly based on scope of work, actual conditions, hidden deterioration, vendor selection, etc. This component list is for budget planning purposes only.

Financial Analysis

We have created the financial projections and recommendations based on the component list in Table One and a projected reserve fund balance \$279,638.00. For your Association to be 100% funded there should be \$482,959.47 in your reserve account(s). Therefore, your Association is projected to be 58.00% funded.

We recommend the Full Funding, which requires a monthly reserve contribution of \$5,000.00 with a 10.00 % increase in contributions each year for the next 12 years.

Currently the Association has monthly reserve contributions of \$3,963.00 and are Not projected to be sufficient over the next 30 years. The Baseline monthly reserve contribution requires \$4,500.00, with a 10.00 % increase in contributions each year for the next 12 years. The baseline funding plan is the lowest contribution amount calculated to prevent the Reserve Fund from dropping below a zero balance.

Figure 1 - Reserve Fund Ending Balance vs Fully Funded Balance



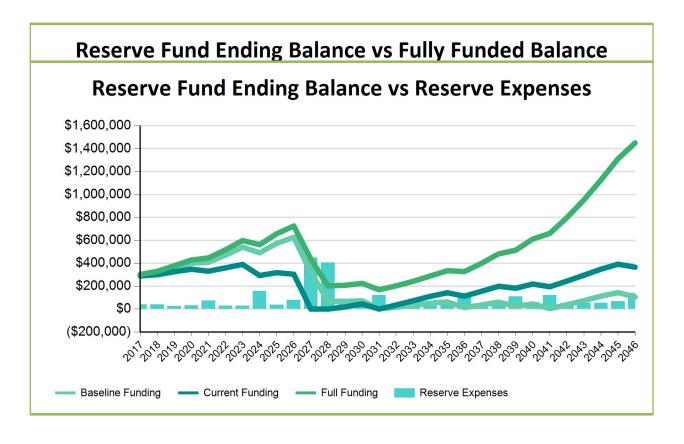




Figure 3 - Percent Funded Comparison





2035	\$111,160.00	\$80,960.91	\$0.00	\$:	\$50,436.00	\$537,132.57	26.51 %
2036	\$142,393.00	\$83,389.73	\$0.00	\$4	\$113,358.00	\$611,646.50	18.46 %
2037	\$112,920.00	\$85,891.43	\$0.00	\$7	779.72 \$44,477.00	\$626,897.84	24.74 %
2038	\$155,114.00	\$88,468.17	\$0.00	\$1,0	\$45,811.00	\$716,962.77	27.73 %
2039	\$198,846.00	\$91,122.21	\$0.00	\$9	\$109,153.00	\$811,867.37	22.39 %
2040	\$181,762.00	\$93,855.88	\$0.00	\$1,:	\$58,469.00	\$847,995.22	25.75 %
2041	\$218,341.00	\$96,671.56	\$0.00	\$1,0	\$121,247.00	\$941,136.65	20.70 %
2042	\$194,784.00	\$99,571.70	\$0.00	\$1,5	\$51,561.00	\$976,248.15	25.01 %
2043	\$244,146.00	\$102,558.85	\$0.00	\$1,6	\$53,108.00	\$1,088,143.13	27.14 %
2044	\$295,293.00	\$105,635.62	\$0.00	\$2,0	\$54,701.00	\$1,205,873.22	28.88 %
2045	\$348,282.00	\$108,804.69	\$0.00	\$2,5	\$67,783.00	\$1,329,687.75	29.45 %
2046	\$391,648.00	\$112,068.83	\$0.00	\$2,:	\$140,560.00	\$1,448,063.03	25.23 %

30 Year Reserve Fund Projection (Full Funding)

Full Funding	g Plan						
Balance	Contribution Asses		Special Interest	Year Start	Reserve Expenses	Fully Funded Balance	Percent Funded
2017	\$279,638.00	\$60,000.00	\$0.00	\$1,890.08	\$39,626.00	\$482,959.47	62.51 %
2018	\$301,902.00	\$66,000.00	\$0.00	\$2,058.61	\$40,815.00	\$529,177.07	62.20 %
2019	\$329,146.00	\$72,600.00	\$0.00	\$2,375.24	\$26,126.00	\$569,776.31	66.34 %
2020	\$377,995.00	\$79,860.00	\$0.00	\$2,698.86	\$32,374.00	\$628,726.19	68.10 %
2021	\$428,180.00	\$87,846.00	\$0.00	\$2,795.40	\$72,760.00	\$685,072.67	65.11 %
2022	\$446,061.00	\$96,630.60	\$0.00	\$3,260.80	\$28,548.00	\$703,636.35	73.53 %
2023	\$517,405.00	\$106,293.66	\$0.00	\$3,788.03	\$29,405.00	\$770,483.21	77.62 %
2024	\$598,082.00	\$116,923.03	\$0.00	\$3,497.92	\$156,840.00	\$840,707.65	66.81 %
2025	\$561,663.00	\$128,615.33	\$0.00	\$4,119.09	\$37,529.00	\$784,101.47	83.77 %
2026	\$656,868.00	\$141,476.86	\$0.00	\$4,548.48	\$77,824.00	\$851,079.55	85.19 %
2027	\$725,069.00	\$155,624.55	\$0.00	\$2,484.43	\$447,963.00	\$881,026.30	49.40 %
2028	\$435,215.00	\$171,187.00	\$0.00	\$811.19	\$404,924.00	\$533,166.72	37.94 %



2029	\$202,289.00	\$53,220.00	\$0.00	\$1,257.96	\$49,190.00	\$221,813.68	93.58 %
2030	\$207,577.00	\$58,542.00	\$0.00	\$1,353.39	\$43,507.00	\$270,218.06	82.88 %
2031	\$223,965.00	\$64,396.20	\$0.00	\$949.84	\$120,471.00	\$328,700.93	51.37 %
2032	\$168,840.00	\$70,835.82	\$0.00	\$1,161.24	\$38,367.00	\$312,520.04	64.79 %
2033	\$202,470.00	\$77,919.40	\$0.00	\$1,413.38	\$39,518.00	\$383,363.42	63.20 %
2034	\$242,284.00	\$85,711.34	\$0.00	\$1,711.06	\$40,703.00	\$458,176.13	63.08 %
2035	\$289,003.00	\$94,282.48	\$0.00	\$1,999.96	\$50,436.00	\$537,132.57	62.34 %
2036	\$334,849.00	\$103,710.72	\$0.00	\$1,913.42	\$113,358.00	\$611,646.50	53.48 %
2037	\$327,115.00	\$114,081.80	\$0.00	\$2,377.75	\$44,477.00	\$626,897.84	63.66 %
2038	\$399,098.00	\$125,489.98	\$0.00	\$2,912.22	\$45,811.00	\$716,962.77	67.18 %
2039	\$481,689.00	\$138,038.97	\$0.00	\$3,090.89	\$109,153.00	\$811,867.37	63.27 %
2040	\$513,666.00	\$151,842.87	\$0.00	\$3,717.83	\$58,469.00	\$847,995.22	72.02 %
2041	\$610,758.00	\$167,027.16	\$0.00	\$4,011.17	\$121,247.00	\$941,136.65	70.19 %
2042	\$660,549.00	\$183,729.87	\$0.00	\$4,905.97	\$51,561.00	\$976,248.15	81.70 %
2043	\$797,624.00	\$202,102.86	\$0.00	\$5,918.97	\$53,108.00	\$1,088,143.13	87.54 %
2044	\$952,538.00	\$222,313.15	\$0.00	\$7,062.96	\$54,701.00	\$1,205,873.22	93.48 %
2045	\$1,127,213.00	\$244,544.46	\$0.00	\$8,271.92	\$67,783.00	\$1,329,687.75	98.69 %
2046	\$1,312,246.00	\$268,998.91	\$0.00	\$9,143.30	\$140,560.00	\$1,448,063.03	100.12 %

30 Year Reserve Fund Projection (Baseline Funding)

Baseline Fu	nding Plan						
Annual Reserve Special Interest Year Start Balance Reserve Fully Funded Balance Percent I Contribution Assessments Income Expenses							
2017	\$279,638.00	\$54,000.00	\$0.00	\$1,869.08	\$39,626.00	\$482,959.47	61.26 %
2018	\$295,881.00	\$59,400.00	\$0.00	\$1,993.36	\$40,815.00	\$529,177.07	59.80 %
2019	\$316,459.00	\$65,340.00	\$0.00	\$2,261.02	\$26,126.00	\$569,776.31	62.82 %
2020	\$357,934.00	\$71,874.00	\$0.00	\$2,530.48	\$32,374.00	\$628,726.19	63.61 %
2021	\$399,964.00	\$79,061.40	\$0.00	\$2,567.14	\$72,760.00	\$685,072.67	59.68 %
2022	\$408,832.00	\$86,967.54	\$0.00	\$2,966.37	\$28,548.00	\$703,636.35	66.83 %
2023	\$470,218.00	\$95,664.29	\$0.00	\$3,420.52	\$29,405.00	\$770,483.21	70.07 %
2024	\$539,898.00	\$105,230.72	\$0.00	\$3,049.71	\$156,840.00	\$840,707.65	58.44 %
2025	\$491,339.00	\$115,753.80	\$0.00	\$3,581.81	\$37,529.00	\$784,101.47	73.10 %



2026	\$573,146.00	\$127,329.18	\$0.00	\$3,912.91	\$77,824.00	\$851,079.55	73.62 %
2027	\$626,564.00	\$140,062.09	\$0.00	\$1,740.42	\$447,963.00	\$881,026.30	36.37 %
2028	\$320,403.00	\$154,068.30	\$0.00	\$0.00	\$404,924.00	\$533,166.72	13.04 %
2029	\$69,547.00	\$46,200.00	\$0.00	\$304.20	\$49,190.00	\$221,813.68	30.14 %
2030	\$66,861.00	\$48,417.60	\$0.00	\$332.94	\$43,507.00	\$270,218.06	26.68 %
2031	\$72,105.00	\$50,741.64	\$0.00	\$0.00	\$120,471.00	\$328,700.93	0.72 %
2032	\$2,376.00	\$53,177.24	\$0.00	\$0.00	\$38,367.00	\$312,520.04	5.50 %
2033	\$17,186.00	\$55,729.75	\$0.00	\$38.73	\$39,518.00	\$383,363.42	8.72 %
2034	\$33,437.00	\$58,404.78	\$0.00	\$153.55	\$40,703.00	\$458,176.13	11.20 %
2035	\$51,293.00	\$61,208.21	\$0.00	\$220.23	\$50,436.00	\$537,132.57	11.60 %
2036	\$62,285.00	\$64,146.20	\$0.00	\$0.00	\$113,358.00	\$611,646.50	2.14 %
2037	\$13,073.00	\$67,225.22	\$0.00	\$15.46	\$44,477.00	\$626,897.84	5.72 %
2038	\$35,836.00	\$70,452.03	\$0.00	\$176.76	\$45,811.00	\$716,962.77	8.46 %
2039	\$60,654.00	\$73,833.73	\$0.00	\$0.00	\$109,153.00	\$811,867.37	3.12 %
2040	\$25,335.00	\$77,377.75	\$0.00	\$38.88	\$58,469.00	\$847,995.22	5.22 %
2041	\$44,283.00	\$81,091.88	\$0.00	\$0.00	\$121,247.00	\$941,136.65	0.44 %
2042	\$4,128.00	\$84,984.29	\$0.00	\$0.00	\$51,561.00	\$976,248.15	3.85 %
2043	\$37,551.00	\$89,063.54	\$0.00	\$202.82	\$53,108.00	\$1,088,143.13	6.77 %
2044	\$73,710.00	\$93,338.59	\$0.00	\$459.75	\$54,701.00	\$1,205,873.22	9.35 %
2045	\$112,808.00	\$97,818.84	\$0.00	\$657.54	\$67,783.00	\$1,329,687.75	10.79 %
2046	\$143,502.00	\$102,514.14	\$0.00	\$379.39	\$140,560.00	\$1,448,063.03	7.31 %
	1						

Funding Plan Cash Flow Projections

Full Funding Plan					
Year	2017	2018	2019	2020	2021



Percent Funded	62.51 %	62.20 %	66.34 %	68.10 %	65.11 %
Fully Funded Balance	\$482,959.47	\$529,177.07	\$569,776.31	\$628,726.19	\$685,072.67
Beginning Balance	\$279,638.00	\$301,902.00	\$329,146.00	\$377,995.00	\$428,180.00
Annual Contributions	\$60,000.00	\$66,000.00	\$72,600.00	\$79,860.00	\$87,846.00
Interest Earnings	\$1,890.08	\$2,058.61	\$2,375.24	\$2,698.86	\$2,795.40
Special Assessment	\$0.00	\$0.00	\$0.00	\$0.00	\$0.00
Reserve Expenses	\$39,626.00	\$40,815.00	\$26,126.00	\$32,374.00	\$72,760.00
Ending Balance	\$301,902.00	\$329,146.00	\$377,995.00	\$428,180.00	\$446,061.00
Expenses by Component & Year					
Components	2017	2018	2019	2020	2021
Asphalt Patching	\$0.00	\$0.00	\$0.00	\$0.00	\$18,548.39
Asphalt: Resurface	\$0.00	\$0.00	\$0.00	\$0.00	\$0.00
Asphalt: Seal	\$0.00	\$0.00	\$0.00	\$0.00	\$20,866.93
Cabana Interior: Refurbish	\$0.00	\$0.00	\$0.00	\$5,463.64	\$0.00
Emergency Generator	\$0.00	\$0.00	\$0.00	\$0.00	\$0.00
Entry Sign: Refurbish	\$0.00	\$0.00	\$0.00	\$0.00	\$5,627.54
Gutters & Downspouts: Replacement (Phase 2)	\$15,000.00	\$0.00	\$0.00	\$0.00	\$0.00
Gutters & Downspouts: Replacement (Phase 3)	\$0.00	\$15,450.00	\$0.00	\$0.00	\$0.00
Lights: Pole, Replace	\$0.00	\$0.00	\$0.00	\$0.00	\$0.00
Mailbox Cluster: Replace	\$0.00	\$0.00	\$0.00	\$0.00	\$0.00
Recreation Equipment	\$0.00	\$0.00	\$0.00	\$0.00	\$0.00
Roof: Replace (Phase 1)	\$0.00	\$0.00	\$0.00	\$0.00	\$0.00
Roof: Replace (Phase 2)	\$0.00	\$0.00	\$0.00	\$0.00	\$0.00
Roof: Replace (Phase 3)	\$0.00	\$0.00	\$0.00	\$0.00	\$0.00
Siding: Partial Repair/Replace	\$4,000.00	\$4,120.00	\$4,243.60	\$4,370.91	\$4,502.04
Siding: Repaint	\$20,626.00	\$21,244.78	\$21,882.12	\$22,538.59	\$23,214.74

Full Funding Plan					
Year	2022	2023	2024	2025	2026
Percent Funded	73.53 %	77.62 %	66.81 %	83.77 %	85.19 %
Fully Funded Balance	\$703,636.35	\$770,483.21	\$840,707.65	\$784,101.47	\$851,079.55
Beginning Balance	\$446,061.00	\$517,405.00	\$598,082.00	\$561,663.00	\$656,868.00
Annual Contributions	\$96,630.60	\$106,293.66	\$116,923.03	\$128,615.33	\$141,476.86
Interest Earnings	\$3,260.80	\$3,788.03	\$3,497.92	\$4,119.09	\$4,548.48
Special Assessment	\$0.00	\$0.00	\$0.00	\$0.00	\$0.00
Reserve Expenses	\$28,548.00	\$29,405.00	\$156,840.00	\$37,529.00	\$77,824.00
Ending Balance	\$517,405.00	\$598,082.00	\$561,663.00	\$656,868.00	\$725,069.00
Expenses by Component & Year					
Components	2022	2023	2024	2025	2026
Asphalt Patching	\$0.00	\$0.00	\$0.00	\$0.00	\$21,502.66
Asphalt: Resurface	\$0.00	\$0.00	\$0.00	\$0.00	\$0.00
Asphalt: Seal	\$0.00	\$0.00	\$0.00	\$0.00	\$24,190.49



Cabana Interior: Refurbish	\$0.00	\$0.00	\$0.00	\$6,333.85	\$0.00
Emergency Generator	\$0.00	\$0.00	\$0.00	\$0.00	\$0.00
Entry Sign: Refurbish	\$0.00	\$0.00	\$0.00	\$0.00	\$0.00
Gutters & Downspouts: Replacement (Phase 2)	\$0.00	\$0.00	\$0.00	\$0.00	\$0.00
Gutters & Downspouts: Replacement (Phase 3)	\$0.00	\$0.00	\$0.00	\$0.00	\$0.00
Lights: Pole, Replace	\$0.00	\$0.00	\$0.00	\$0.00	\$0.00
Mailbox Cluster: Replace	\$0.00	\$0.00	\$0.00	\$0.00	\$0.00
Recreation Equipment	\$0.00	\$0.00	\$0.00	\$0.00	\$0.00
Roof: Replace (Phase 1)	\$0.00	\$0.00	\$126,554.02	\$0.00	\$0.00
Roof: Replace (Phase 2)	\$0.00	\$0.00	\$0.00	\$0.00	\$0.00
Roof: Replace (Phase 3)	\$0.00	\$0.00	\$0.00	\$0.00	\$0.00
Siding: Partial Repair/Replace	\$4,637.10	\$4,776.21	\$4,919.50	\$5,067.08	\$5,219.09
Siding: Repaint	\$23,911.19	\$24,628.52	\$25,367.38	\$26,128.40	\$26,912.25

Full Funding Plan					
Year	2027	2028	2029	2030	2031
Percent Funded	49.40 %	37.94 %	93.58 %	82.88 %	51.37 %
Fully Funded Balance	\$881,026.30	\$533,166.72	\$221,813.68	\$270,218.06	\$328,700.93
Beginning Balance	\$725,069.00	\$435,215.00	\$202,289.00	\$207,577.00	\$223,965.00
Annual Contributions	\$155,624.55	\$171,187.00	\$53,220.00	\$58,542.00	\$64,396.20
Interest Earnings	\$2,484.43	\$811.19	\$1,257.96	\$1,353.39	\$949.84
Special Assessment	\$0.00	\$0.00	\$0.00	\$0.00	\$0.00
Reserve Expenses	\$447,963.00	\$404,924.00	\$49,190.00	\$43,507.00	\$120,471.00
Ending Balance	\$435,215.00	\$202,289.00	\$207,577.00	\$223,965.00	\$168,840.00
Expenses by Component & Year					
Components	2027	2028	2029	2030	2031
Asphalt Patching	\$0.00	\$0.00	\$0.00	\$0.00	\$24,927.48
Asphalt: Resurface	\$0.00	\$356,440.22	\$0.00	\$0.00	\$0.00
Asphalt: Seal	\$0.00	\$0.00	\$0.00	\$0.00	\$28,043.41
Cabana Interior: Refurbish	\$0.00	\$0.00	\$0.00	\$7,342.67	\$0.00
Emergency Generator	\$0.00	\$0.00	\$0.00	\$0.00	\$7,562.95
Entry Sign: Refurbish	\$0.00	\$0.00	\$0.00	\$0.00	\$0.00
Gutters & Downspouts: Replacement (Phase 2)	\$0.00	\$0.00	\$0.00	\$0.00	\$0.00
Gutters & Downspouts: Replacement (Phase 3)	\$0.00	\$0.00	\$0.00	\$0.00	\$0.00
Lights: Pole, Replace	\$0.00	\$14,396.03	\$0.00	\$0.00	\$0.00
Mailbox Cluster: Replace	\$0.00	\$0.00	\$14,079.39	\$0.00	\$0.00
Recreation Equipment	\$0.00	\$0.00	\$0.00	\$0.00	\$22,688.85
Roof: Replace (Phase 1)	\$0.00	\$0.00	\$0.00	\$0.00	\$0.00
Roof: Replace (Phase 2)	\$414,866.99	\$0.00	\$0.00	\$0.00	\$0.00
Roof: Replace (Phase 3)	\$0.00	\$0.00	\$0.00	\$0.00	\$0.00
Siding: Partial Repair/Replace	\$5,375.67	\$5,536.94	\$5,703.04	\$5,874.13	\$6,050.36
Siding: Repaint	\$27,719.62	\$28,551.21	\$29,407.74	\$30,289.98	\$31,198.68



Full Funding Plan					
Year	2032	2033	2034	2035	2036
Percent Funded	64.79 %	63.20 %	63.08 %	62.34 %	53.48 %
Fully Funded Balance	\$312,520.04	\$383,363.42	\$458,176.13	\$537,132.57	\$611,646.50
Beginning Balance	\$168,840.00	\$202,470.00	\$242,284.00	\$289,003.00	\$334,849.00
Annual Contributions	\$70,835.82	\$77,919.40	\$85,711.34	\$94,282.48	\$103,710.72
Interest Earnings	\$1,161.24	\$1,413.38	\$1,711.06	\$1,999.96	\$1,913.42
Special Assessment	\$0.00	\$0.00	\$0.00	\$0.00	\$0.00
Reserve Expenses	\$38,367.00	\$39,518.00	\$40,703.00	\$50,436.00	\$113,358.00
Ending Balance	\$202,470.00	\$242,284.00	\$289,003.00	\$334,849.00	\$327,115.00
Expenses by Component & Year					
Components	2032	2033	2034	2035	2036
Asphalt Patching	\$0.00	\$0.00	\$0.00	\$0.00	\$28,897.78
Asphalt: Resurface	\$0.00	\$0.00	\$0.00	\$0.00	\$0.00
Asphalt: Seal	\$0.00	\$0.00	\$0.00	\$0.00	\$32,510.00
Cabana Interior: Refurbish	\$0.00	\$0.00	\$0.00	\$8,512.17	\$0.00
Emergency Generator	\$0.00	\$0.00	\$0.00	\$0.00	\$0.00
Entry Sign: Refurbish	\$0.00	\$0.00	\$0.00	\$0.00	\$8,767.53
Gutters & Downspouts: Replacement (Phase 2)	\$0.00	\$0.00	\$0.00	\$0.00	\$0.00
Gutters & Downspouts: Replacement (Phase 3)	\$0.00	\$0.00	\$0.00	\$0.00	\$0.00
Lights: Pole, Replace	\$0.00	\$0.00	\$0.00	\$0.00	\$0.00
Mailbox Cluster: Replace	\$0.00	\$0.00	\$0.00	\$0.00	\$0.00
Recreation Equipment	\$0.00	\$0.00	\$0.00	\$0.00	\$0.00
Roof: Replace (Phase 1)	\$0.00	\$0.00	\$0.00	\$0.00	\$0.00
Roof: Replace (Phase 2)	\$0.00	\$0.00	\$0.00	\$0.00	\$0.00
Roof: Replace (Phase 3)	\$0.00	\$0.00	\$0.00	\$0.00	\$0.00
Siding: Partial Repair/Replace	\$6,231.87	\$6,418.83	\$6,611.39	\$6,809.73	\$7,014.02
Siding: Repaint	\$32,134.64	\$33,098.68	\$34,091.64	\$35,114.38	\$36,167.82

Full Funding Plan					
Year	2037	2038	2039	2040	2041
Percent Funded	63.66	67.18	63.27	72.02	70.19
Fully Funded Balance	\$626,897.84	\$716,962.77	\$811,867.37	\$847,995.22	\$941,136.65
Beginning Balance	\$327,115.00	\$399,098.00	\$481,689.00	\$513,666.00	\$610,758.00
Annual Contributions	\$114,081.80	\$125,489.98	\$138,038.97	\$151,842.87	\$167,027.16
Interest Earnings	\$2,377.75	\$2,912.22	\$3,090.89	\$3,717.83	\$4,011.17
Special Assessment	\$0.00	\$0.00	\$0.00	\$0.00	\$0.00
Reserve Expenses	\$44,477.00	\$45,811.00	\$109,153.00	\$58,469.00	\$121,247.00
Ending Balance	\$399,098.00	\$481,689.00	\$513,666.00	\$610,758.00	\$660,549.00
Expenses by Component & Year					
Components	2037	2038	2039	2040	2041



Asphalt Patching	\$0.00	\$0.00	\$0.00	\$0.00	\$33,500.45
Asphalt: Resurface	\$0.00	\$0.00	\$0.00	\$0.00	\$0.00
Asphalt: Seal	\$0.00	\$0.00	\$0.00	\$0.00	\$37,688.00
Cabana Interior: Refurbish	\$0.00	\$0.00	\$0.00	\$9,867.93	\$0.00
Emergency Generator	\$0.00	\$0.00	\$0.00	\$0.00	\$0.00
Entry Sign: Refurbish	\$0.00	\$0.00	\$0.00	\$0.00	\$0.00
Gutters & Downspouts: Replacement (Phase 2)	\$0.00	\$0.00	\$0.00	\$0.00	\$0.00
Gutters & Downspouts: Replacement (Phase 3)	\$0.00	\$0.00	\$0.00	\$0.00	\$0.00
Lights: Pole, Replace	\$0.00	\$0.00	\$0.00	\$0.00	\$0.00
Mailbox Cluster: Replace	\$0.00	\$0.00	\$0.00	\$0.00	\$0.00
Recreation Equipment	\$0.00	\$0.00	\$0.00	\$0.00	\$0.00
Roof: Replace (Phase 1)	\$0.00	\$0.00	\$0.00	\$0.00	\$0.00
Roof: Replace (Phase 2)	\$0.00	\$0.00	\$0.00	\$0.00	\$0.00
Roof: Replace (Phase 3)	\$0.00	\$0.00	\$61,966.78	\$0.00	\$0.00
Siding: Partial Repair/Replace	\$7,224.44	\$7,441.18	\$7,664.41	\$7,894.35	\$8,131.18
Siding: Repaint	\$37,252.85	\$38,370.44	\$39,521.55	\$40,707.20	\$41,928.41

Full Funding Plan					
Year	2042	2043	2044	2045	2046
Percent Funded	81.70	87.54	93.48	98.69	100.12
Fully Funded Balance	\$976,248.15	\$1,088,143.13	\$1,205,873.22	\$1,329,687.75	\$1,448,063.03
Beginning Balance	\$660,549.00	\$797,624.00	\$952,538.00	\$1,127,213.00	\$1,312,246.00
Annual Contributions	\$183,729.87	\$202,102.86	\$222,313.15	\$244,544.46	\$268,998.91
Interest Earnings	\$4,905.97	\$5,918.97	\$7,062.96	\$8,271.92	\$9,143.30
Special Assessment	\$0.00	\$0.00	\$0.00	\$0.00	\$0.00
Reserve Expenses	\$51,561.00	\$53,108.00	\$54,701.00	\$67,783.00	\$140,560.00
Ending Balance	\$797,624.00	\$952,538.00	\$1,127,213.00	\$1,312,246.00	\$1,449,828.00
Expenses by Component & Year					
Components	2042	2043	2044	2045	2046
Asphalt Patching	\$0.00	\$0.00	\$0.00	\$0.00	\$38,836.20
Asphalt: Resurface	\$0.00	\$0.00	\$0.00	\$0.00	\$0.00
Asphalt: Seal	\$0.00	\$0.00	\$0.00	\$0.00	\$43,690.72
Cabana Interior: Refurbish	\$0.00	\$0.00	\$0.00	\$11,439.64	\$0.00
Emergency Generator	\$0.00	\$0.00	\$0.00	\$0.00	\$0.00
Entry Sign: Refurbish	\$0.00	\$0.00	\$0.00	\$0.00	\$0.00
Gutters & Downspouts: Replacement (Phase 2)	\$0.00	\$0.00	\$0.00	\$0.00	\$0.00
Gutters & Downspouts: Replacement (Phase 3)	\$0.00	\$0.00	\$0.00	\$0.00	\$0.00
Lights: Pole, Replace	\$0.00	\$0.00	\$0.00	\$0.00	\$0.00
Mailbox Cluster: Replace	\$0.00	\$0.00	\$0.00	\$0.00	\$0.00
Recreation Equipment	\$0.00	\$0.00	\$0.00	\$0.00	\$0.00
Roof: Replace (Phase 1)	\$0.00	\$0.00	\$0.00	\$0.00	\$0.00
Roof: Replace (Phase 2)	\$0.00	\$0.00	\$0.00	\$0.00	\$0.00
Roof: Replace (Phase 3)	\$0.00	\$0.00	\$0.00	\$0.00	\$0.00



 Siding: Partial Repair/Replace
 \$8,375.11
 \$8,626.37
 \$8,885.16
 \$9,151.71
 \$9,426.26

 Siding: Repaint
 \$43,186.26
 \$44,481.85
 \$45,816.31
 \$47,190.80
 \$48,606.52

Component Analysis

Table 2: Component Funding Basis

Component	Funding Basis
Asphalt Patching	Funded based on the typical life expectancy
Asphalt: Resurface	Funded based on the typical life expectancy
Asphalt: Seal	Funded based on the typical life expectancy
Cabana Interior: Refurbish	Funded based on the typical life expectancy
Cabana: Exterior Maintenance	Unfunded, funded within another component
Concrete Curb	Unfunded operating expense
Deck, Wood: Replace	Unfunded, not Association responsibility
Drainage & Storm Drainage	Unfunded operating expense
Electrical	Unfunded operating expense
Emergency Generator	Funded based on the typical life expectancy
Entry Sign: Refurbish	Funded based on current condition
Fence: Wood/Chain Link, Replace	Unfunded, not Association responsibility
Garage Doors: Replace	Unfunded, not Association responsibility
Gravel R.V. Parking: Refurbish	Unfunded operating expense
Gutters & Downspouts: Replacement (Phase 1)	Unfunded as directed by Association
Gutters & Downspouts: Replacement (Phase 2)	Funded based on the typical life expectancy
Gutters & Downspouts: Replacement (Phase 3)	Funded based on the typical life expectancy
Irrigation System: Repair/Replace	Unfunded operating expense
Landscaping: Refurbish	Unfunded operating expense
Lights: Exterior, Replace	Unfunded, not Association responsibility
Lights: Pole, Replace	Funded based on the typical life expectancy
Mailbox Cluster: Replace	Funded based on the typical life expectancy
Plumbing System	Unfunded due to unpredictable nature of component
Recreation Equipment	Funded based on the typical life expectancy
Roof: Replace (Phase 1)	Funded based on the typical life expectancy
Roof: Replace (Phase 2)	Funded based on the typical life expectancy
Roof: Replace (Phase 3)	Funded based on the typical life expectancy
Siding: Partial Repair/Replace	Funded based on the typical life expectancy
Siding: Repaint	Funded based on the typical life expectancy
Signs: Replace	Unfunded operating expense
Trees: Trimming	Unfunded operating expense
Window/Glass Doors: Replace	Unfunded, not Association responsibility

Table 3: Component Metrics

Telefic of delinperiority receives				
Component	FFB	% FFB	Annual Cost	% Annual Cost
Asphalt Patching	\$3,296.00	0.68%	\$3,296.00	4.23%
Asphalt: Resurface	\$144,200.00	29.86%	\$10,300.00	13.22%
Asphalt: Seal	\$3,708.00	0.77%	\$3,708.00	4.76%
Cabana Interior: Refurbish	\$2,000.00	0.41%	\$1,000.00	1.28%



Emergency Generator	\$1,500.00	0.31%	\$250.00	0.32%
Entry Sign: Refurbish	\$3,666.67	0.76%	\$333.33	0.43%
Gutters & Downspouts: Replacement (Phase 2)	\$15,000.00	3.11%		
Gutters & Downspouts: Replacement (Phase 3)	\$7,500.00	1.55%	\$15,000.00	19.25%
Lights: Pole, Replace	\$5,824.00	1.21%	\$416.00	0.53%
Mailbox Cluster: Replace	\$3,950.00	0.82%	\$493.75	0.63%
Recreation Equipment	\$4,500.00	0.93%	\$750.00	0.96%
Roof: Replace (Phase 1)	\$74,088.00	15.34%	\$4,116.00	5.28%
Roof: Replace (Phase 2)	\$185,220.00	38.35%	\$12,348.00	15.84%
Roof: Replace (Phase 3)	\$3,880.80	0.80%	\$1,293.60	1.66%
Siding: Partial Repair/Replace	\$4,000.00	0.83%	\$4,000.00	5.13%
Siding: Repaint	\$20,626.00	4.27%	\$20,626.00	26.47%
Current Fully Funded Balance	\$482,959.47		\$77,930.68	Per Year
Current Reserve Fund Deficit/Surplus	(\$203,321.47)		\$6,494.22	Per Month

dŚŝĿŧĂďůĞĿŚŽ∥ĿŵĞŧŌŝĐŝŶĨŽŌŵĂŧsŽŶŌĞŐĂŌĔŝŶŐŧŚĞŝŶĨůZĞŶĐĞĞĂĐŚĐŽŵĐŽŶĞŶŧŚĂĿŽŶŧŚĞĨZůůLJĨZŶĔĞĔďĂŮĂŶĐĞ ĂŶĔ ĐŽŶŧŌŝďZŧŝŽŶŌĞŌZŝŌĞŵĞŶŧĿ

Component Details

Site/	Grounds	- Asphalt	Patching
-------	----------------	-----------	-----------------

Quantity: 4120 Square Feet UL: 5

RUL: 4

Funding Basis: Funded based on the Current Cost: \$16,480.00

typical life expectancy

Site/Grounds - Asphalt: Resurface

Quantity: 103000 Square Feet UL: 25

RUL: 11

Funding Basis: Funded based on the Current Cost: \$257,500.00

typical life expectancy

Site/Grounds - Asphalt: Seal

Quantity: 103000 Square Feet UL: 5

RUL: 4

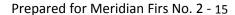
Funding Basis: Funded based on the Current Cost: \$18,540.00

typical life expectancy

Building Interior - Cabana Interior: Refurbish

Quantity: 1 Allowance UL: 5

RUL: 3



Current Cost: \$5,000.00



Funding Basis: Funded based on the

typical life expectancy

Building Exterior - Cabana: Exterior Maintenance

Funding Basis: Unfunded, funded within another component

Site/Grounds - Concrete Curb

Funding Basis: Unfunded operating expense

Building Exterior - Deck, Wood: Replace

Funding Basis: Unfunded, not Association responsibility

Site/Grounds - Drainage & Storm Drainage

Funding Basis: Unfunded operating expense

Mechanical & Equipment - Electrical

Funding Basis: Unfunded operating

expense

Mechanical & Equipment - Emergency Generator

Quantity: 1 Each UL: 20

RUL: 14

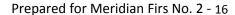
Funding Basis: Funded based on the Current Cost: \$5,000.00

typical life expectancy

Site/Grounds - Entry Sign: Refurbish

Quantity: 2 Each UL: 15

RUL: 4





Funding Basis: Funded based on current condition

Current Cost: \$5,000.00

Site/Grounds - Fence: Wood/Chain Link, Replace

Funding Basis: Unfunded, not Association responsibility

Building Exterior - Garage Doors: Replace

Funding Basis: Unfunded, not Association responsibility

Site/Grounds - Gravel R.V. Parking: Refurbish

Quantity: 7600 Square Feet

Funding Basis: Unfunded operating expense

Building Exterior - Gutters & Downspouts: Replacement (Phase

1)

Funding Basis: Unfunded as directed by Association

Phase 1 completed in 2016.

Building Exterior - Gutters & Downspouts: Replacement (Phase

2)

Quantity: 1 Allowance

RUL: 0

Funding Basis: Funded based on the

typical life expectancy

Current Cost: \$15,000.00

Building Exterior - Gutters & Downspouts: Replacement (Phase

3)

Quantity: 1 Allowance RUL: 1

Funding Basis: Funded based on the

typical life expectancy

Current Cost: \$15,000.00



Site/Grounds - Irrigation System: Repair/Replace

Funding Basis: Unfunded operating

expense

Site/Grounds - Landscaping: Refurbish

Funding Basis: Unfunded operating

expense

Building Exterior - Lights: Exterior, Replace

Funding Basis: Unfunded, not Association

responsibility

Site/Grounds - Lights: Pole, Replace

Quantity: 26 Each UL: 25

RUL: 11

Funding Basis: Funded based on the Current Cost: \$10,400.00

typical life expectancy

Site/Grounds - Mailbox Cluster: Replace

Quantity: 5 Clusters UL: 20

RUL: 12

Funding Basis: Funded based on the Current Cost: \$9,875.00

typical life expectancy

Mechanical & Equipment - Plumbing System

Funding Basis: Unfunded due to

unpredictable nature of

component

Recreation - Recreation Equipment



Quantity: 2 Items UL: 20

RUL: 14

Funding Basis: Funded based on the Current Cost: \$15,000.00

typical life expectancy

Building Exterior - Roof: Replace (Phase 1)

Quantity: 21000 Square Feet UL: 25

RUL: 7

Funding Basis: Funded based on the Current Cost: \$102,900.00

typical life expectancy

Building Exterior - Roof: Replace (Phase 2)

Quantity: 63000 Square Feet UL: 25

RUL: 10

Funding Basis: Funded based on the Current Cost: \$308,700.00

typical life expectancy

Building Exterior - Roof: Replace (Phase 3)

Quantity: 6600 Square Feet UL: 25

RUL: 22

Funding Basis: Funded based on the Current Cost: \$32,340.00

typical life expectancy

Building Exterior - Siding: Partial Repair/Replace

Quantity: 400 Square Feet UL: 1

RUL: 0

Funding Basis: Funded based on the Current Cost: \$4,000.00

typical life expectancy

Building Exterior - Siding: Repaint

Quantity: 10313 Square Feet UL: 1

RUL: 0

Funding Basis: Funded based on the Current Cost: \$20,626.00

typical life expectancy

Site/Grounds - Signs: Replace

Quantity: 20 Each

Funding Basis: Unfunded operating



expense

Site/Grounds - Trees: Trimming

Funding Basis: Unfunded operating expense

Building Exterior - Window/Glass Doors: Replace

Funding Basis: Unfunded, not Association responsibility



How to Read Your Reserve Study

This reserve study is an important planning tool that contains long-term common area replacement and financial recommendations for your Association. In order to accomplish this, we provide you with critical information that should be considered when evaluating the current health of your reserve fund, future maintenance, repair and replacement expenses and reserve contribution rates to include within the regular unit owner assessments. With the use of this reserve study your Association will be better prepared for present and future expenses.

We have worked to identify your common area assets, called **components**, which have maintenance or replacement expenses that can be anticipated. Our recommendations should help to minimize deferred maintenance and special assessments, as well as maximize your property value.

Having properly funded reserves enables the Association to keep the common area assets in good condition. When potential buyers consider which association to purchase a home in, the overall condition of the association and reserve fund may be considered. Having good financials, maintenance, and curb appeal, all work together to increase your property value.

We know that your needs are different from the needs of others. Therefore, we have created this report specifically for your Association. When possible, we have had discussions with the Association Board of Directors, vendors and professional management to provide recommendations that will help you meet your Association's goals and objectives.

About Reserve Studies

By definition a reserve study is a budget planning tool. It identifies the current status of the reserve fund with a stable and equitable funding plan, to offset the anticipated future major common area expenditures. Plainly, a reserve study is a long term plan that indicates how much money needs to be set aside to pay for future expenses. The reserve study consists of two parts: the physical analysis and financial analysis.

The **physical analysis** identifies which components are appropriate for reserve funding and the current physical condition assessment of each asset; then indicates the life expectancy or useful life of the component as well as the life remaining or remaining useful life of each component. The physical analysis is concluded with the current cost to replace each component. The physical analysis information is used within the financial analysis. Therefore, it generally contains many recommendations and justifications regarding component repair, maintenance and replacement recommendations as well as cost and life cycles.

The **financial analysis** includes two results. First, it reveals the health of the reserve fund. This is completed by determining the current status of the reserve fund known as percent funded. The second result is the reserve contribution recommendation. Using the information contained within the physical analysis, the future expected expenses are analyzed and reviewed. Then multi-year funding plans are developed to meet various funding goals. The reserve contributions required to meet the funding goal desired is then presented and recommended to the Association.

Reserve Study Levels

xLevel I: Full Reserve Study Funding Analysis and Plan. This is the most labor intensive reserve study, as it includes both a physical and financial analysis. The component inventory list and current component condition assessments with life and valuation estimates are determined from an on-site visual inspection. This information is used to conduct the financial analysis, which includes the current fund status and a recommended funding plan. A "Full Reserve Study" is recommended when a previous reserve study is not available, a substantial time has elapsed since the last study (7-10)



years), or there are concerns with an existing reserve study's component inventory or measurements.

xLevel II: Update with Visual Site Inspection. This report updates both the physical analysis and financial analysis of an existing report. An on-site visual inspection is conducted to verify and/or make adjustments to the existing component list, condition assessments, useful life and component valuation estimates. The financial analysis is also updated, including the current fund status and recommended funding plan. A level II report is recommended at least every three years, before and after major projects and as required by state law.

xLevel III: Update with No Visual Site Inspection. This report updates the financial analysis of an existing reserve study only. No on-site visual inspection is completed. An existing fund status and funding plan is updated using research conducted with board members, vendors, association managers and information contained within a prior reserve study. A level III report is recommended to review, adjust and verify that the existing funding plan is accurate and suitable for current economic conditions. A level III report is recommended at least annually.

Percent Funded

Percent funded is a way to measure the strength of the reserve fund. The Community Associations Institute (CAI) defines Percent Funde<u>das</u> The ratio, at a particular point of time, of the actual (or projected) Reserve Balance to the Fully Funded Balance, expressed as a percentage. The **fully funded balance** is the total accrued depreciation or deterioration of the component(s). This balance is the cost of how much life has been used up. The fully funded balance is then used as an indicator against which the actual (or projected) reserve fund balance can be compared; known as percent funded.

For example, if an association were to replace interior carpeting in 10 years at an expense of \$10,000; then each year the cost of deterioration is 1/10th of the replacement cost. Therefore, each year \$1,000 of cost is accrued. In year 2, the fully funded balance would be \$2,000. In year 5, the cost of existing deterioration is \$5,000, and so on. To determine the percent funded, the FFB is compared to the reserve fund balance. To continue the above example, the association has \$2,000 in their reserve fund in year 2. The total accrued deterioration or FFB is \$2,000, therefore they are 100% funded. The association has saved 100% of the accrued deterioration or fully funded balance. If they have set aside only \$1,000, the association is 50% funded, having saved 50% of the existing deterioration or cost.

Using Percent Funded to Measure Strength

- **x0-30% Funded is a "weak" status.** There is a lack of funds reserved toward the amount of accrued deterioration. Whenever an association has a weak status there is an increased possibility of requiring special assessments, loans or deferred maintenance.
- **x31-69% Funded is a "fair" status.** There is a decreased chance of requiring special assessments or deferred maintenance, however, cash flow problems may very easily arise.
- x70-100% Funded is a "strong" status. Associations in this range generally have financial stability.
 There are generally no cash flow issues, special assessments or deferred maintenance necessary.

 x100% Funded is known as "ideal." The reserve fund balance equals the fully funded balance. This is "idealbecause funds are reserved as components are used. It is thought to be the most fair for members because they pay as they go, or they pay their share.

Use Caution When Using Percent Funded

Percent funded is a ratio and therefore does not convey the urgency that is often times required. There are two aspects that need to be considered when evaluating the urgency of the current situation, the time remaining before an expense is scheduled to occur, as well as the cost of the expense.



The first aspect that percent funded does not consider is the time remaining before the expense is to occur. Use the same carpet replacement example (\$10,000 carpet expense to be saved over 10 years). If, in year 5 they have only saved \$2,500 they are 50% funded (remember the total accrued deterioration or FFB would be \$5,000). To have the capital required to complete the project as scheduled in year 10 for \$10,000, they would need to save \$1,500 each year for the next 5 years.

Changing the time frames, if in year 10 they have set aside \$5,000, they would still be 50% funded (having saved 50% of the total accrued deterioration of \$10,000). However, they now need to attain \$5,000 of the required \$10,000 expense immediately rather than over a period of time.

These examples show that the percent funded ratio lacks the urgency that each association may have in attaining the rest of the financing.

Percent funded also does not consider the cost of the expense. Using the same 10 year cycle, changing the cost of the required expense from \$10,000 to a \$30,000 paint project, in year 5 the association is 50% funded by having set aside \$15,000. In this case, they must save \$3,000 each year, not \$1,500. If in year 10, they are 50% funded, they would need to save \$15,000 not \$5,000. Notice how the percent funded is the same, but the amount needed to meet the financial obligation is very different.

Percent funded is a very useful ratio, however, it must be placed in context. Remember to evaluate not only the percent funded but also the cash balance and size of the upcoming expenditures as well.

Reserve Funding Plans & Goals

To determine the contribution rate to the reserve fund, the association needs to determine their reserve fund goal. This may be based on a number of objectives and analysis' corresponding to the reserve fund. There are three different funding goals associations may choose based on their risk tolerance:

- **xBaseline Funding Goal** 'This sets the reserve contribution amount as low as possible without the reserve fund dropping below a zero balance. This is the most risky method with the least contributed to the reserve fund. If an expense arrives early, or unexpected, there is a significant chance of needing a special assessment or loan.
- xThreshold Funding Goal The goal of Threshold Funding is to set the reserve contribution amount to meet a specified goal. Common goals to achieve and maintain are 70 Percent Funded, to maintain a cash-balance of 15% of the prior year's expenses, or to maintain a minimum cash-balance of the prior year's reserve contribution amount.
- x**Full Funding Goal** 'Sets the goal at being fully funded. This plan sets the reserve contribution amount to achieve a fully funded balance. Fully funded is achieved when the percent funded is 100%. It requires the largest contribution to the reserve fund of the three goals, but is also the least risky.

Reserve Contributions

There are three ways to contribute to your Reserve Account:

xRegular Contributions: If adequate regular contributions are not established the reserve fund will eventually be underfunded. An underfunded reserve account leads to deferred maintenance and potentially extensive repair. As already mentioned, the effects of deferred maintenance and extensive repair are significantly more than routine or preventative maintenance. Additionally, it is the most fair and equitable to the association members. If reserve contributions are not set properly, whether too high or low, the individuals who use the asset will not be paying for it. If the contributions are set too high, current owners are paying for what future owners should pay for. Likewise, when contributions are set too low, future owners will pay for what current owners should have paid for. Having properly set reserve contributions is the most fair for everyone involved. xSpecial



Assessments: If the reserve fund is underfunded at the time an expense is required, the association is forced to hold a special assessment. Most often, this occurs when deferred maintenance catches up and the association is forced to deal with it. It is better to have a small monthly increase now rather than a very large and unexpected increase later.

xLoans: If the association members do not have the finances to contribute to a special assessment or the required repairs are too extensive and costly for a special assessment, a loan may be required. This not only requires a monthly increase in dues, but members are then paying for past as well as future expenses, rather than just future expenses. The future still needs to be anticipated and saved for.

Reserve Components

The components of a reserve study have significant impact on the accuracy of the report. If items are improperly included or excluded from the reserve study, then the projected expenses and subsequent required reserve contributions will likewise be affected. Before a component is included within the reserve study, it is evaluated and qualified using a nationally recognized four-part test: **xCommon Area:** The component must be association responsibility; limited common areas may be included.

xLimited Useful Life: The life of the component must be limited. **xPredictable Life:** The limited life must be predictable.

xMinimum Threshold Cost: Generally greater than 1% of the annual operating budget or \$1,000 whichever is greater.

Repairs or replacements of components that are predicted to have an estimated remaining useful life exceeding this 30-year report period are generally not included. Items that are below the minimum threshold cost, or reoccur annually are generally included within the annual operating budget. Expenses that are necessitated by acts of nature, accidents or other occurrences that are more properly insured for, rather than reserved for, are also excluded.

Maintaining Components

There are three ways to manage capital reserve expenses:

- xPreventative Maintenance: This is the most effective way to extend the useful life of components and save money in the long run, as it is a proactive maintaining of components. The cost of maintaining the condition and quality of a component is much less than repair or replacing the component to bring it back to a usable condition and may also prolong the life expectancy of an asset.
- xDeferred Maintenance: This is deferring routine maintenance rather than completing maintenance as recommended. A common household example of this is deferring the oil changes in a vehicle.

 Deferred maintenance is likely the first indication of, and results in, having inadequate reserve funds. While in the short run the association is contributing less money, the effects of deferring maintenance and the costs associated with it are far greater than the cost of preventative maintenance.
- **xExtensive Repair or Replacement:** This is when a component needs to have significant repair(s) completed or even replacement prior than anticipated. While not always, this is generally a result of deferred maintenance. The cost of significant repair or advanced replacement is not only expensive, it also decreases association morale through poor association management, poor curb appeal and out of commission assets.

Implementing Your Reserve Study

‡ **Step 1 - Understand:** The board of directors has the responsibility to lead the association, therefore, the first step is for the board to hold a meeting. This meeting should discuss the results of the reserve study in order for the Board to better understand the current position of the association and the upcoming reserve requirements of the association.



- **Step 2 Plan:** The board should then create a plan to determine how best to manage the association's common area assets and financial position. Using this reserve study as a guide, the board should make the adjustments required to meet the needs of the association and its members. This includes setting the reserve contribution amount.
- ‡ **Step 3 Communicate:** After the board has determined the best course of action, the plan needs to be communicated to the association members. This can be accomplished through the distribution of the results of this reserve study and/or through association meetings. This allows them to ask questions and understand the direction the association will be heading.
- ‡ **Step 4 Update and Adjust:** Reserve studies are a one-year document, and need to be updated and adjusted annually. We recommend additional collaboration with specialized professionals to provide the expertise and adjustments to this reserve study. Additionally, we recommend the board review and make minor adjustments of this plan before and after reserve projects throughout the year.

Supplemental Report Information

Definitions

COMPONENT: The individual line items in the Reserve Study developed or updated in the Physical Analysis. These elements form the building blocks for the Reserve Study. Components are defined as being:

- 1.Association responsibility
- 2. Having a limited Useful Life expectancy
- 3. Predictable Remaining Useful Life expectancies
- 4. Above a minimum threshold cost
- 5.As required by law

DEFICIT/SURPLUS: The Reserve Balance less the Fully Funded Balance.

FULLY FUNDED BALANCE (FFB): Equivalent to Total Accrued Depreciation. This represents the deteriorated or used portion of the component. This is calculated for each component, then summed together for a total FFB. &&cZddĞŶłŽEłyĨĬĞĐłŝĮĞŐĞħEĞĨZů>ŚĨĞ

PERCENT FUNDED: The ratio at a particular point of time of the actual (or projected) Reserve Balance to the Fully Funded Balance, expressed as a percentage.

PROJECTED RESERVE BALANCE: The anticipated reserve balance on the first day of the fiscal year for which this dĞĐŽdłŚĂEďĞĞŶĐđĞĐĂdĞŁŚEŚEďĂEĞĖZĐŽŶŝŶĨŽdŵĂłŝŽŶĐđŽJŜĚĞĚĂŶĚŶŽłĂZĚSłĞĚ

REMAINING USEFUL LIFE (RUL): The estimated time, in years, that a reserve component can be expected to continue to serve its intended function.

REPLACEMENT COST: The cost of replacing, repairing, or restoring a Reserve Component to its original functional condition. The Current Replacement Cost would be the cost to replace, repair, or restore the component during that particular year.

USEFUL LIFE (UL): The estimated time, in years, that a reserve component can be expected to serve its intended function if properly constructed in its present application or installation.

Table 4 - RCW Required Information & Location

RCW Required Information	Report Location
(a) A reserve component list, including any reserve component that would cost more than one percent of the annual budget of the association, not	Table 1 Table 4
including the reserve account, for major maintenance, repair, or	Tuble 1



replacement. If one of these reserve components is not included in the reserve study, the study should provide commentary explaining the basis for its exclusion. The study must also include quantities and estimates for the useful life of each reserve component, remaining useful life of each reserve component, and current major maintenance, repair, or replacement cost for each reserve component;	
(b) The date of the study and a statement that the study meets the requirements of this section;	Disclosure Page
(c) The level of reserve study performed:	Cover Page
(d) The association's reserve account balance;	Executive Summary
(e) The percentage of the fully funded balance that the reserve account is funded;	Executive Summary Financial Summary
(f) Special assessments already implemented or planned;	Executive Summary Financial Summary
(g) Interest and inflation assumptions;	Executive Summary Financial Summary
(h) Current reserve account contribution rate;	Executive Summary Financial Summary
(i) Recommended reserve account contribution rate; a contribution rate for a full funding plan to achieve one hundred percent fully funded reserves by the end of the thirty-year study period, a baseline funding plan to maintain the reserve balance above zero throughout the thirty-year study period without special assessments, and a contribution rate recommended by the reserve study professional;	Executive Summary Financial Summary
(j) Projected reserve account balance for thirty years and a funding plan to pay for projected costs from those reserves without reliance on future unplanned special assessments;	Spread Sheet of Reserve Expenses
(k) Whether the reserve study was prepared with the assistance of a reserve study professional.	Executive Summary
;† dĞEĞd ĞEłZĚLJEŚĂůůŝŶĐůZĚĞłŚĞĨŽůůŽ∥ŝŶŐĚŝEĐůŽEZdĞ "This reserve study should be reviewed carefully. It may not include all common and limited common element components that will require major maintenance, repair, or replacement in future years, and may not include regular contributions to a reserve account for the cost of such maintenance, repair, or replacement. The failure to include a component in a reserve study, or to provide contributions to a reserve account for a component, may, under some circumstances, require you to pay on demand as a special assessment your share of common expenses for the cost of major maintenance, repair, or replacement of a reserve component."	Disclosure Page

Reserve Study Disclosure



This document is the sole opinion of CEDCORE, LLC and has been provided pursuant to an agreement containing restrictions on its use. No part of this document may be copied or distributed, in any form or by any means, nor disclosed to third parties without the expressed written permission of CEDCORE. The client shall have the right to reproduce and distribute copies of this report, or the information contained within, as may be required for compliance with all applicable regulations.

This reserve study and the parameters under which it has been completed are based upon information provided to us in part by representatives of the association, its contractors, assorted vendors, specialists and independent contractors. The site visit is a limited scope visual observation of the surface condition of identified and exposed components. Hidden systems including but not limited to mechanical, electrical, structural, plumbing, storm water, sewer, water supply, foundations, etc. are beyond the scope of a reserve study. No destructive testing was undertaken, nor does this study purport to address any latent and/or patent defects or life expectancies which are abnormally short due to either improper design and/or installation or due to subsequent improper maintenance. It is assumed that all components are to be reasonably maintained for the remainder of their life expectancy.

Various construction pricing and scheduling manuals may be used as well as costs and life expectancies obtained from numerous vendors, vendor catalogues, actual quotations or historical costs, and our own experience in the field of Reserve Study preparation.

It has been assumed, unless otherwise noted in this report, that all assets have been designed and constructed properly and that each estimated Useful Life will approximate that of the norm per industry standards and/or manufacturers specifications. In some cases, estimates may have been used on assets, which have an indeterminable but potential liability to the association. The decision for the inclusion of these as well as all assets considered is left to the client.

We recommend that your Reserve Study be updated on an annual basis due to fluctuating interest rates, inflationary changes, and the unpredictable nature of the useful life and cost of many of the assets under consideration.

This Reserve Study is provided as an aid for planning purposes and not as an accounting tool. Since it deals with events yet to take place, there is no assurance that the results enumerated within it will, in fact, occur as described. Additionally, other unanticipated expenses may arise that are not included within this reserve study. This reserve study should be reviewed carefully. It may not include all common and limited common element components that will require major maintenance, repair, or replacement in future years, and may not include regular contributions to a reserve account for the cost of such maintenance, repair, or replacement. The failure to include a component in a reserve study, or to provide contributions to a reserve account for a component, may, under some circumstances, require you to pay on demand as a special assessment your share of common expenses for the cost of major maintenance, repair, or replacement of a reserve component.

This Reserve Study was prepared by or under the direct supervision of a Reserve Specialist following National Reserve Study Standards and complies with RCW 64.34.382 and 64.38.070. This Reserve Study needs to be updated annually as well as when any new material information is obtained.



3800 Bridgeport Way W, Suite A464 University Place, WA 98466 884-560-8070 www.cedcore.com